Teachers Feedback Analysis For The Year Of 2023-24



Navodaya Dental College & Hospital

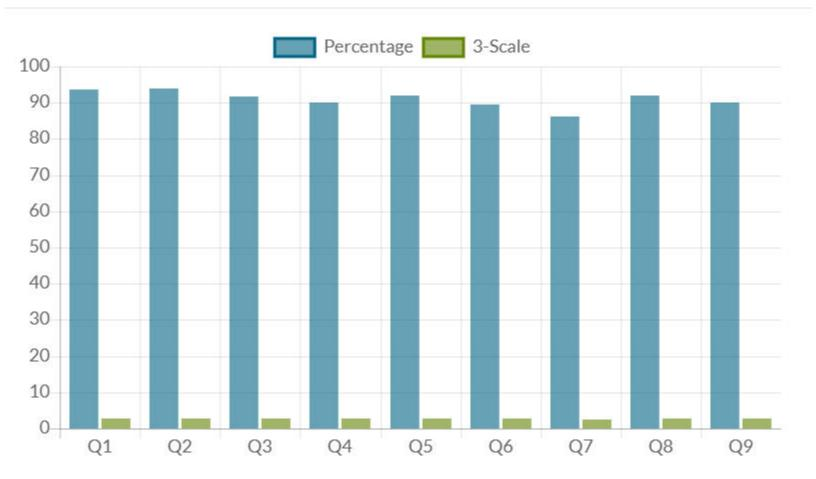
Academic Year : 2023-2024

S.No	Question's	Excellent	Very Good	Good	Fair	Poor	Total Weightage	Percentage	3-Scale Weightage
1	WORK ALLOTMENT IN THE DEPARTMENT	49	11	5	0	0	304	93.54%	2.81
2	WORKING SCHEDULE IN THE DEPARTMENT	48	14	3	0	0	305	93.85%	2.82
3	SUPPORT SYSTEM FROM ADMINISTRATION	41	21	3	0	0	298	91.69%	2.75
4	THE PREVAILING ATMOSPHERE IN THE DEPARTMENT RELATED TO TEACHING RESEARCH ACTIVITIES	37	24	4	0	0	293	90.15%	2.70
5	DO MANAGEMENT PROVIDES AND SUPPORT FOR RESEARCH PROGRAMMES LIKE CDE AND WORKSHOP PROGRAMMES	44	16	5	0	0	299	92.00%	2.76

S.No	Question's	Excellent	Very Good	Good	Fair	Poor	Total Weightage	Percentage	3-Scale Weightage
6	CENTRAL LIBRARY IS UPDATED WITH RECENT JOURNALS	38	20	7	0	0	291	89.54%	2.69
7	HAVE YOU BEEN ENCOURAGED AND FINANCIALLY SUPPORTED TO PRESENT RESEARCH PAPER IN CONFERENCES	30	25	10	0	0	280	86.15%	2.58
8	YOUR OPINION ON OVERALL JOB SATISFACTION	42	20	3	0	0	299	92.00%	2.76
9	TIMELY PROMOTION AND PAY OFFERED REGULARLY	40	20	4	0	1	293	90.15%	2.70
AVER	AGE SCORE						295.78	91.01%	2.73

TEACHERS FEED BACK- Charts

From : 06/01/2023 , To : 05/31/2024



STUDENTS FEEDBACK ANALYSIS FOR THE YEAR OF

2023-24



Navodaya Dental College & Hospital

Academic Year : 2023-2024

S.No	Question's	Excellent	Very Good	Good	Fair	Poor	Total Weightage	Percentage	3-Scale Weightage
1	The program and subject outcomes/objectives are clearly stated in the curriculum.	128	33	15	1	0	819	92.54%	2.78
2	The internals assessment and examination process is described clearly.	102	56	16	2	1	787	88.93%	2.67
3	Do the teaching methods support active learning, multidisciplinary integration evidence-based practice, and the development of critical thinking skills or reflective judgement ?	98	57	20	1	1	781	88.25%	2.65
4	Does the curriculum of the institution describe how remediation would be accomplished if the student does not pass a test?	110	47	18	2	0	796	89.94%	2.70

S.No	Question's	Excellent	Very Good	Good	Fair	Poor	Total Weightage	Percentage	3-Scale Weightage
5	How do you rate the learning resources in institutions – central library?	108	51	18	0	0	798	90.17%	2.71
6	How do you rate the curriculum course content in relation with LAB components, dissection and clinical procedure and skill training program?	123	39	13	2	0	814	91.98%	2.76
7	Does the institution has Innovative teaching-learning methods?	73	73	28	2	1	746	84.29%	2.53
8	Is their adequate emphasis on the communication skill on the curriculum.	102	44	29	1	1	776	87.68%	2.63
9	How do you rate the research projects in the institute?	72	52	53	0	0	727	82.15%	2.46
10	How do you rate the syllabus of the course that you have studied in relation to the competence expected out of the course ?	90	64	22	1	0	774	87.46%	2.62
AVER	AGE SCORE						781.80	88.34%	2.65

STUDENTS FEED BACK- Charts

From : 06/01/2023 , To : 05/31/2024



Alumni feedback report 2023-24



Navodaya Dental College & Hospital

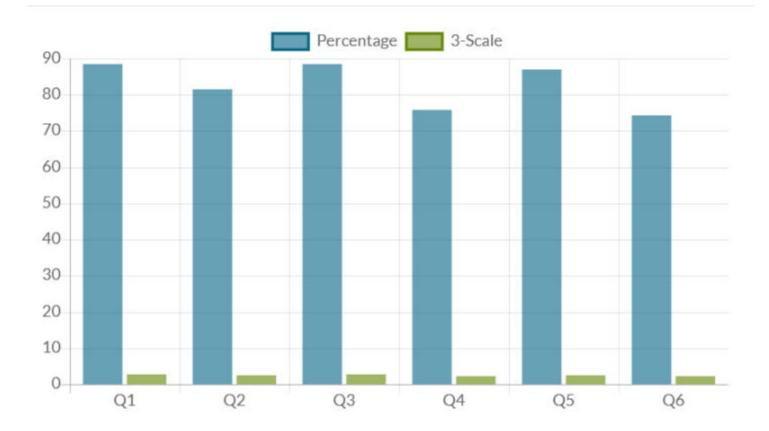
Academic Year : 2023-2024

S.No	Question's	Excellent	Very Good	Good	Fair	Poor	Total Weightage	Percentage	3-Scale Weightage
1	Whether the efforts are being made to improve teaching more effective by installing the lecture hall with LCD projectors so as to conduct video lectures and demonstrations of live surgical procedures/webinars.	9	2	3	0	0	62	88.57%	2.66
2	Does the institution have an excellent infrastructure and learning resources with sufficient number of books and journals. Learning resources like Delnet, e-journal is also available in the library.	6	3	5	0	0	57	81.43%	2.44

S.No	Question's	Excellent	Very Good	Good	Fair	Poor	Total Weightage	Percentage	3-Scale Weightage
3	How do you rate the Candidate in encouraging in in conferences, paper presentation, hands on workshop, to attend the national conferences so has to understand the subject and recent advances with the dentistry.	9	2	3	0	0	62	88.57%	2.66
4	Do the students are given a special training in participating in rural service	1	9	4	0	0	53	75.71%	2.27
5	How do you rate opportunity in sports activities.	6	7	1	0	0	61	87.14%	2.61
6	Do you get proper medical care facilities?	0	10	4	0	0	52	74.29%	2.23
AVER	AGE SCORE						57.83	82.62%	2.48

ALUMNI FEED BACK- Charts

From : 06/01/2023 , To : 05/31/2024





Academic Year : 2023-2024

Report Taken Date : 16-01-2025 From : 01-06-2023

To: 31-05-2024

S.No	Question's	Excellent	Good	Fair	Total Weightage	Percentage	3-Scale Weightage
1	The course objectives are well defined and the curriculum are logically structured	12	0	0	36	100.00%	3.00
2	Emphasis is on both fundamentals as well as latest developments in clinical and research activities	3	9	0	27	75.00%	2.25
3	The syllabus/curriculum is effective in developing innovative thinking	9	3	0	33	91.67%	2.75
4	Curriculum is well balanced and offers range of optional/electives/value- added courses / certificate courses	8	4	0	32	88.89%	2.67
5	Curriculum Imparts knowledge and skills required for the dental hospital management	7	5	0	31	86.11%	2.58
6	Incorporation of computer skills and other soft skills in curriculum needed for employment	3	9	0	27	75.00%	2.25

S.No	Question's	Excellent	Good	Fair	Total Weightage	Percentage	3-Scale Weightage
7	Inclusion of project/dissertation/lab & clinical training/field visit in the curriculum for real-life experiential learning	1	11	0	25	69.44%	2.08
8	The syllabus/curriculum is effective in development of entrepreneurship skills	4	8	0	28	77.78%	2.33
9	Curriculum includes human values and ethics	10	2	0	34	94.44%	2.83
10	The syllabus/curriculum which is being taught at APDCH is relevant for employability	5	7	0	29	80.56%	2.42
AVER	AGE SCORE	1			30.20	83.89%	2.52



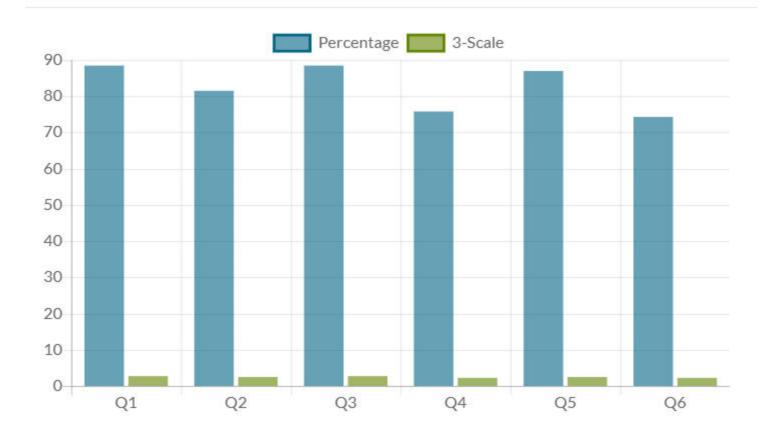
Academic Year : 2023-2024 Report Taken Date : 16-01-2025 From : 01-06-2023 To : 31-05-2024

S.No	Question's	Excellent	Very Good	Good	Fair	Poor	Total Weightage	Percentage	3-Scale Weightage
1	How do you rate significance of courses in relation to the curriculum?	12	0	0	0	0	60	100.00%	3.00
2	How do you rate the competence of the courses related to Profession that are included in the curriculum?	12	0	0	0	0	60	100.00%	3.00
3	How do you rate the courses in terms of additional learning considering the propose of the curriculum?	5	7	0	0	0	53	88.33%	2.65

S.No	Question's	Excellent	Very Good	Good	Fair	Poor	Total Weightage	Percentage	3-Scale Weightage
4	The distribution of the contact hours among the course components and completion of the course is it satisfied.?	1	11	0	0	0	49	81.67%	2.45
5	How do you rate the offering of the course incorporated in emerging or advance information?	0	12	0	0	0	48	80.00%	2.40
6	How do you rate the learning outcomes relevant to employment needs and to the Specialisation streams?	12	0	0	0	0	60	100.00%	3.00
AVER	AGE SCORE						55.00	91.67%	2.75

PROFESSIONAL FEED BACK- Charts

From: 06/01/2023, To: 05/31/2024



Q.No Question's

Q1 How do you rate significance of courses in relation to the curriculum?

Q2 How do you rate the competence of the courses related to Profession that are included in the curriculum?

Q3 How do you rate the courses in terms of additional learning considering the propose of the curriculum?

Q4 The distribution of the contact hours among the course components and completion of the course is it satisfied.?

Q5 How do you rate the offering of the course incorporated in emerging or advance information?

Q6 How do you rate the learning outcomes relevant to employment needs and to the Specialisation streams?